

# **COVID-19 Vaccine Rollout**

**17 December 2021** 

#### Australia's COVID-19 **Vaccine Roadmap**

Data as at: 16 Dec 2021

#### **Total vaccine doses**

19,317,656

people have had at least one dose

93.7%

of people over the age of 16 have had at least one dose

18,581,423

people are fully vaccinated

90.1%

of people over the age of 16 are fully vaccinated



1,117,020

people over the age of 16 who have received more than two doses

\*Administration state breakdown indicates state in which a vaccine was administered



40,887,760 total vaccine doses administered nationally as at 16 December

**+198,870** recorded in the last 24 hours

**NSW** 13,242,009 (+47,860 daily) increase)

10,962,348 (+39,640 daily increase)

7,775,816 (+63,005 daily) increase)

3,868,928 (+20,821 daily) increase)

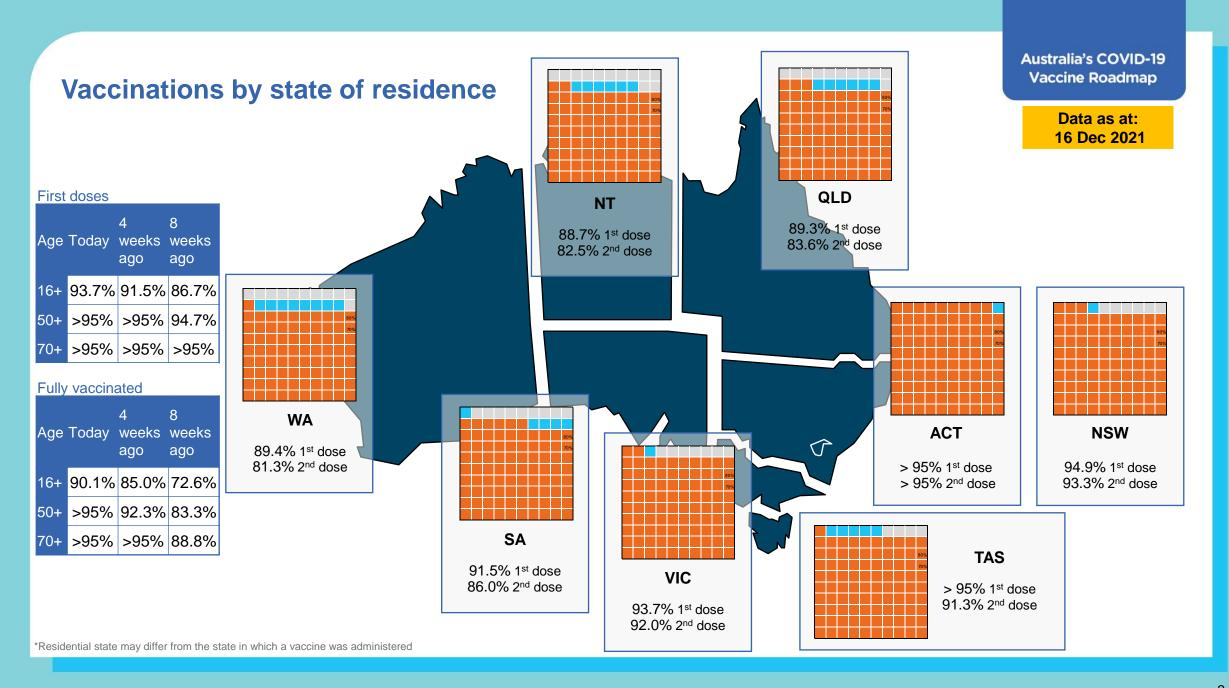
**TAS** 895,933 (+5,250 daily)increase)

SA 2,739,944 (+15,835 daily) increase)

**ACT** 997,733 (+4,216 daily increase)

NT 405,049 (+2,243 dailyincrease)

<sup>\*\*</sup>Overall dose count includes instances of more than two doses per person in a small number of cases



Data as at:

16 Dec 2021

### Commonwealth and Jurisdiction vaccine doses administered



16,458,289

doses administered by state and territory facilities

+ 55,073

recorded in the last 24 hours



24,429,471

doses administered by commonwealth facilities

+ 143,797

recorded in the last 24 hours

**23,266,437** total vaccine doses administered in primary care settings

**1,163,034** total vaccine doses administered in aged care and disability settings



40,887,760 total vaccine doses administered nationally as at 16 December

+ 198,870 recorded in the last 24 hours

NSW	Jurisdictions	Commonwealth
Cumulative	4,275,500	8,966,509
Daily increase	8,408	39,452

VIC	Jurisdictions	Commonwealth	
Cumulative	4,842,310	6,120,038	
Daily increase	11,378	28,262	

QLD	Jurisdictions	Commonwealth
Cumulative	3,099,797	4,676,019
Daily increase	17,704	45,301

WA	Jurisdictions	Commonwealth		
Cumulative	1,736,869	2,132,059		
Daily increase	6,134	14,687		

TAS	Jurisdictions	Commonwealth
Cumulative	477,310	418,623
Daily increase	1,853	3,397

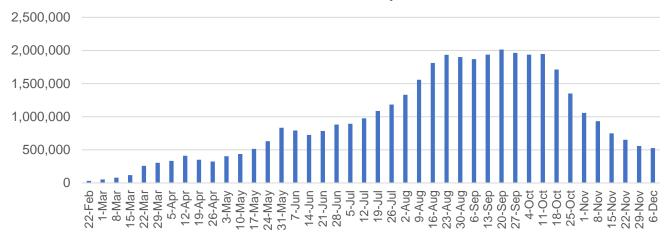
SA	Jurisdictions	Commonwealth		
Cumulative	1,281,100	1,458,844		
Daily increase	6,212	9,623		

ACT	Jurisdictions	Commonwealth
Cumulative	508,072	489,661
Daily increase	2,270	1,946

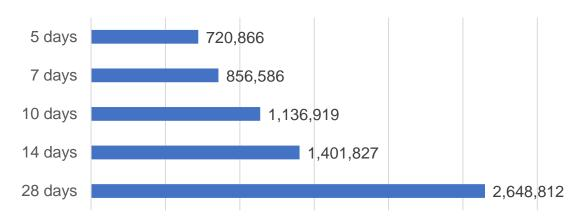
NT	Jurisdictions	Commonwealth
Cumulative	237,331	167,718
Daily increase	1,114	1,129

### **Vaccine milestone charts**





#### **Doses Reported**

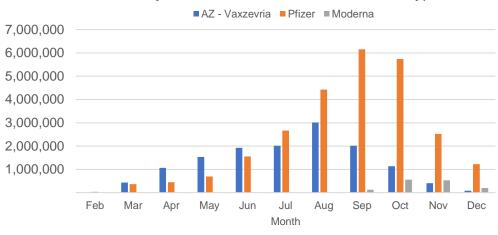


\*Sourced from the Australian Immunisation Register.

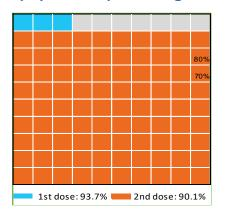
#### Data as at: 16 Dec 2021

#### Australia's COVID-19 Vaccine Roadmap

#### Doses by administration month and vaccine type



#### Eligible population percentage coverage



\*Each square represents 1% of the national population. Squares are filled as milestones are achieved.

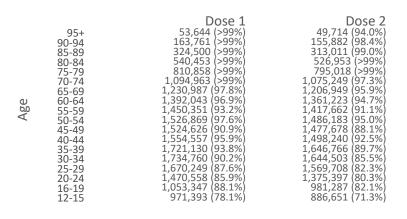
## Doses by age and sex

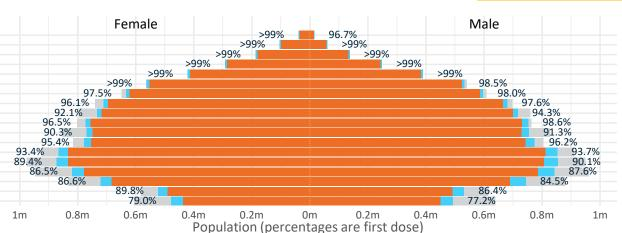
First and second doses by age and sex

	16+	50+	70+	12-15
Dose 1	93.68% (19,317,656 doses	98.16% (8,588,429 doses /	>99% (2,988,179 doses /	<b>78.09%</b> (971,393 doses /
DOSE 1	/ 20,619,959 people)	8,749,703 people)	2,934,706 people)	1,243,990 people)
Dose 2	90.11% (18,581,423 doses	95.86% (8,387,844 doses /	>99% (2,915,827 doses /	<b>71.27%</b> (886,651 doses /
Dose 2	/ 20,619,959 people)	8,749,703 people)	2,934,706 people)	1,243,990 people)

Australia's COVID-19 Vaccine Roadmap

Data as at: 16 Dec 2021





Dose 1 Dose 2 Population

AUS	ACT	NSW	NT	QLD	SA	TAS	VIC	WA
19,317,656	346,641	6,227,803	169,093	3,671,386	1,318,385	425,558	5,065,362	1,889,953
18,581,423	341,340	6,128,186	157,193	3,439,294	1,238,580	401,895	4,976,644	1,719,013
20,619,959*	344,037	6,565,651	190,571	4,112,707	1,440,400	440,172	5,407,574	2,114,978
93.68%	>99%	94.85%	88.73%	89.27%	91.53%	96.68%	93.67%	89.36%
90.11%	>99%	93.34%	82.49%	83.63%	85.99%	91.30%	92.03%	81.28%
8,588,429	134,178	2,776,319	56,475	1,677,322	650,642	214,578	2,177,659	845,439
8,387,844	132,539	2,742,316	54,226	1,621,959	626,460	207,766	2,146,452	806,129
8,749,703	127,802	2,807,793	62,280	1,758,855	674,384	220,036	2,211,211	885,370
98.16%	>99%	98.88%	90.68%	95.36%	96.48%	97.52%	98.48%	95.49%
95.86%	>99%	97.67%	87.07%	92.22%	92.89%	94.42%	97.07%	91.05%
2,988,179	43,787	982,240	11,611	576,192	243,271	78,724	751,956	278,889
2,915,827	43,087	966,619	11,151	558,913	234,450	76,113	738,266	268,053
2,934,706	39,946	962,606	12,343	577,767	240,514	77,155	743,519	280,281
>99%	>99%	>99%	94.07%	>99%	>99%	>99%	>99%	>99%
>99%	>99%	>99%	90.34%	96.74%	97.48%	98.65%	>99%	95.64%
971,393	19,737	317,767	9,833	183,547	60,150	20,218	271,211	81,586
886,651	19,052	304,280	8,291	159,805	51,273	17,727	253,824	66,442
1,243,990	19,693	390,330	13,060	270,146	82,747	26,308	308,611	132,869
78.09%	>99%	81.41%	75.29%	67.94%	72.69%	76.85%	87.88%	61.40%
71.27%	96.75%	77.95%	63.48%	59.16%	61.96%	67.38%	82.25%	50.01%
	19,317,656 18,581,423 20,619,959* 93.68% 90.11% 8,588,429 8,387,844 8,749,703 98.16% 95.86% 2,988,179 2,915,827 2,934,706 >99% >99% 971,393 886,651 1,243,990 78.09%	19,317,656     346,641       18,581,423     341,340       20,619,959*     344,037       93.68%     >99%       90.11%     >99%       8,588,429     134,178       8,387,844     132,539       8,749,703     127,802       98.16%     >99%       95.86%     >99%       2,988,179     43,787       2,915,827     43,087       2,934,706     39,946       >99%     >99%       999%     >99%       971,393     19,737       86,651     19,052       1,243,990     19,693       78.09%     >99%	19,317,656     346,641     6,227,803       18,581,423     341,340     6,128,186       20,619,959*     344,037     6,565,651       93.68%     >99%     94.85%       90.11%     >99%     93.34%       8,588,429     134,178     2,776,319       8,387,844     132,539     2,742,316       8,749,703     127,802     2,807,793       98.16%     >99%     98.88%       95.86%     >99%     97.67%       2,988,179     43,787     982,240       2,915,827     43,087     966,619       2,934,706     39,946     962,606       >99%     >99%     >99%       >99%     >99%     >99%       971,393     19,737     317,767       886,651     19,052     304,280       1,243,990     19,693     390,330       78.09%     >99%     81.41%	19,317,656     346,641     6,227,803     169,093       18,581,423     341,340     6,128,186     157,193       20,619,959*     344,037     6,565,651     190,571       93.68%     >99%     94.85%     88.73%       90.11%     >99%     93.34%     82.49%       8,588,429     134,178     2,776,319     56,475       8,387,844     132,539     2,742,316     54,226       8,749,703     127,802     2,807,793     62,280       98.16%     >99%     98.88%     90.68%       95.86%     >99%     97.67%     87.07%       2,988,179     43,787     982,240     11,611       2,915,827     43,087     966,619     11,151       2,934,706     39,946     962,606     12,343       >99%     >99%     99.34%       999%     >99%     90.34%       971,393     19,737     317,767     9,833       886,651     19,052     304,280     8,291       1,243,990     19,693     390,330     13,060       78.09%     >99%     81.41%     75.29%	19,317,656         346,641         6,227,803         169,093         3,671,386           18,581,423         341,340         6,128,186         157,193         3,439,294           20,619,959*         344,037         6,565,651         190,571         4,112,707           93.68%         >99%         94.85%         88.73%         89.27%           90.11%         >99%         93.34%         82.49%         83.63%           8,588,429         134,178         2,776,319         56,475         1,677,322           8,387,844         132,539         2,742,316         54,226         1,621,959           8,749,703         127,802         2,807,793         62,280         1,758,855           98.16%         >99%         98.88%         90.68%         95.36%           95.86%         >99%         97.67%         87.07%         92.22%           2,988,179         43,787         982,240         11,611         576,192           2,915,827         43,087         966,619         11,151         558,913           2,934,706         39,946         962,606         12,343         577,767           >99%         >99%         90.34%         96.74%           971,393         19,737	19,317,656       346,641       6,227,803       169,093       3,671,386       1,318,385         18,581,423       341,340       6,128,186       157,193       3,439,294       1,238,580         20,619,959*       344,037       6,565,651       190,571       4,112,707       1,440,400         93.68%       >99%       94.85%       88.73%       89.27%       91.53%         90.11%       >99%       93.34%       82.49%       83.63%       85.99%         8,588,429       134,178       2,776,319       56,475       1,677,322       650,642         8,387,844       132,539       2,742,316       54,226       1,621,959       626,460         8,749,703       127,802       2,807,793       62,280       1,758,855       674,384         98.16%       >99%       98.88%       90.68%       95.36%       96.48%         95.86%       >99%       97.67%       87.07%       92.22%       92.89%         2,988,179       43,787       982,240       11,611       576,192       243,271         2,915,827       43,087       966,619       11,151       558,913       234,450         2,934,706       39,946       962,606       12,343       577,767       240,5	19,317,656       346,641       6,227,803       169,093       3,671,386       1,318,385       425,558         18,581,423       341,340       6,128,186       157,193       3,439,294       1,238,580       401,895         20,619,959*       344,037       6,565,651       190,571       4,112,707       1,440,400       440,172         93,68%       >99%       94.85%       88.73%       89.27%       91.53%       96.68%         90.11%       >99%       93.34%       82.49%       83.63%       85.99%       91.30%         8,588,429       134,178       2,776,319       56,475       1,677,322       650,642       214,578         8,387,844       132,539       2,742,316       54,226       1,621,959       626,460       207,766         8,749,703       127,802       2,807,793       62,280       1,758,855       674,384       220,036         8,16%       >99%       98.88%       90.68%       95.36%       96.48%       97.52%         95.86%       >99%       97.67%       87.07%       92.22%       92.89%       94.42%         2,998,179       43,787       982,240       11,611       576,192       243,271       78,724         2,994,706       39,94	19,317,656         346,641         6,227,803         169,093         3,671,386         1,318,385         425,558         5,065,362           18,581,423         341,340         6,128,186         157,193         3,439,294         1,238,580         401,895         4,976,644           20,619,959*         344,037         6,565,651         190,571         4,112,707         1,440,400         440,172         5,407,574           93.68%         >99%         94.85%         88.73%         89.27%         91.53%         96.68%         93.67%           90.11%         >99%         93.34%         82.49%         83.63%         85.99%         91.30%         92.03%           8,588,429         134,178         2,776,319         56,475         1,677,322         650,642         214,578         2,177,659           8,749,703         127,802         2,807,793         62,280         1,758,855         674,384         220,036         2,211,211           98.16%         >99%         98.88%         90.68%         95.36%         96.48%         97.52%         98.48%           95.86%         >99%         97.67%         87.07%         92.22%         92.89%         94.42%         97.07%           2,988,179         43,787

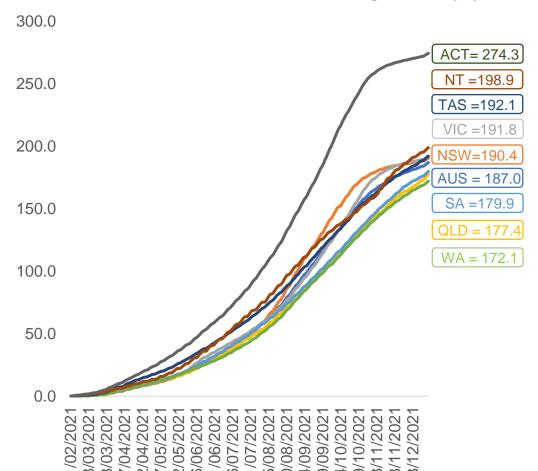
\*National population will not equal sum of listed jurisdictions due to a small number of people counted in national population residing in some 'other' territories. Sum of state doses will not add to national total as some records are unable to be geocoded to a State or Territory.

\*National population residing in some 'other' territories. Sum of state doses will not add to national total as some records Doses sourced from Australian Immunisation Register, population from ABS ERP June 2020

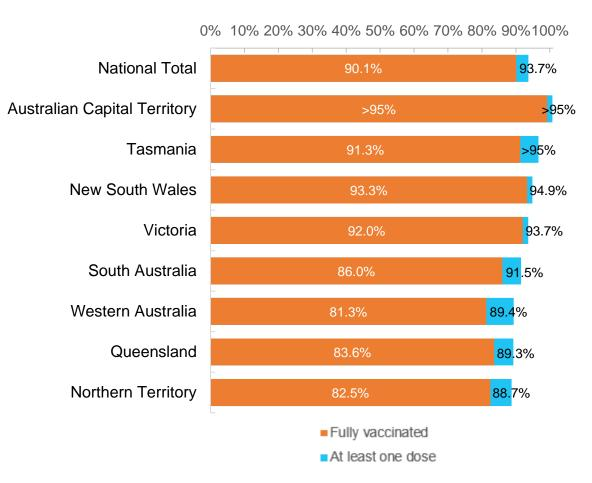
## **Vaccinations by location**

Data as at: 16 Dec 2021 Australia's COVID-19
Vaccine Roadmap

#### Cumulative total doses administered vs eligible state populations\*



#### First and Second Doses by state of residence



<sup>\*</sup>Not an indication of percentage vaccinated, numbers will exceed 100 due to multiple doses required per person of the population.

All doses are included, including those for the 12-15 cohort, and are based on vaccination provider location.

## **Aboriginal and Torres Strait Islander peoples Number of people vaccinated**

Data as at: 14 Dec 2021 Updated weekly

Australia's COVID-19
Vaccine Roadmap



406,330

people over the age of 16 have had at least one dose

77.0%

of people over the age of 16 have had at least one dose

357,778

people over the age of 16 are fully vaccinated

**67.8%** 

of people over the age of 16 are fully vaccinated



41,082 (57.4%)

people aged 12-15 years have had at least one dose

**173** Aboriginal community controlled health services (ACCHS)

)#

50

27

41

19

ACT

**NSW** 

NT

QLD

SA

**TAS** 

VIC

WA

Medicare Address State<sup>##</sup> Individuals Dose 1 % Individuals Dose 2 Individuals Dose 2 % Individuals Dose 1 Australian Capital Territory 90.5% 4.754 87.2% 4.933 New South Wales 137.732 133.061 86.1% 83.1% Northern Territory 82.6% 32.287 38.360 69.6% Queensland 102.592 85.148 71.7% 59.5% South Australia 15,302 18.369 72.1% 60.1% Tasmania 14,193 83.0% 12,950 75.8% Victoria 35,749 34,299 84.7% 88.3% Western Australia 40,303 63.3% 29,301 46.0% Unknown/Other Territories 14.099 54.4% 10.676 41.2% Totals 406.330 77.0% 357.778 67.8%

<sup>\*</sup>Identifying as Aboriginal and Torres Strait Islander is optional and the estimated population may be under reported.

<sup>\*\*</sup>Includes all Aboriginal and Torres Strait Islander peoples who have received a vaccination, not limited to those administered in an ACCHS setting

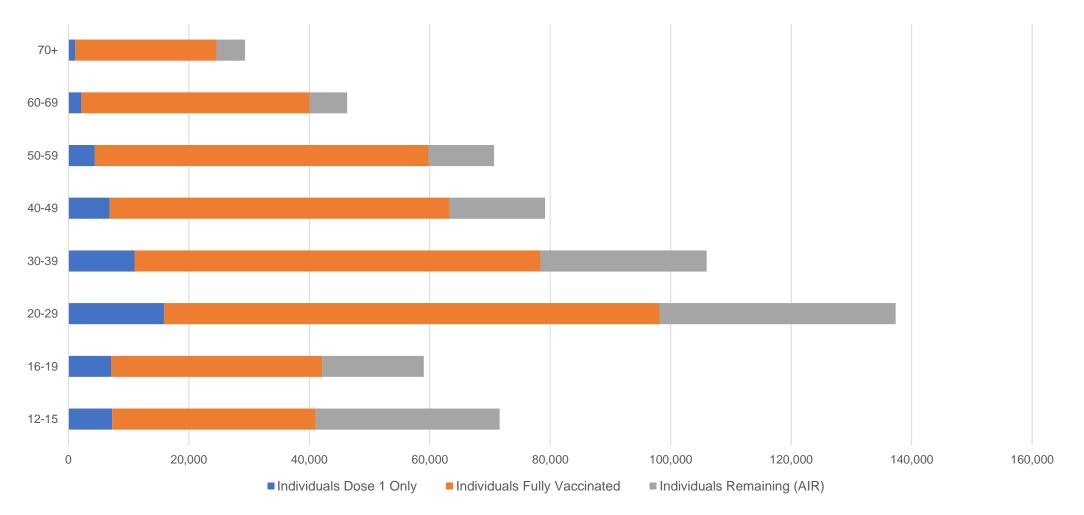
<sup>#</sup>ACCHS in the ACT are currently operating as a Commonwealth Vaccine Clinics so not included to avoid double counting

<sup>##</sup>The above table includes all identified Aboriginal and Torres Strait Islander people who are aged 16 and above by their state of residence.

# **Aboriginal and Torres Strait Islander peoples Number of people vaccinated by age**

Data as at: 14 Dec 2021 Updated weekly

Australia's COVID-19 Vaccine Roadmap



Data as at: 16 Dec 2021 Australia's COVID-19 **Vaccine Roadmap** 

## **Commonwealth primary care**



**Primary care vaccine administration sites** 

5.659 137 173 3,457 GPs CVCs **ACCHS Pharmacies** 



23,266,437 total vaccine doses administered primary care settings as at 16 December

+ **140,639** recorded in the last 24 hours

#### Primary care vaccinations by provider type

	Doses administered	7 day increase	
General Practice* includes other Commonwealth	20,565,920	89,685	365,876
Pharmacy	2,700,517	50,954	204,712

**NSW** 8,460,339 (+38,919 daily increase)

TAS 404,011 (+3,433 daily)increase)

VIC 5,863,761 (+27,054 daily increase)

SA 1,389,911 (+8,924 daily increase)

4,438,653 (+45,567 daily) increase)

364,171 (+1,868 daily increase)

2,034,369 (+14,406 daily increase)

148,321 (+1,040 dailyincrease)

doses administered to persons 162.901 residing in other territories or with missing residential information

\*General practice includes Commonwealth Vaccination Clinics, Aboriginal Community Health Centres, Royal Flying Doctor Service and other Commonwealth vaccination facilities

## Commonwealth aged care and disability doses administered

Australia's COVID-19 Vaccine Roadmap

Data as at: 16 Dec 2021



**1,163,034** (+ 3,158 last 24 hours)

Total vaccine doses administered in aged care and disability facilities as at 16 December

Number of doses administered as part of the Commonwealth aged and disability care rollout

NSW 533,328 (+634 daily increase) VIC 216,730 (+923 daily increase) QLD 181,335 (+667 daily increase) WA 82,931 (+197 daily increase)

TAS 21,071 (+2 daily increase)

SA 77,718 (+692 daily increase) ACT 15,294 (+39 daily increase)

NT 6,636 (+5 daily increase)

\*Sourced from the Australian Immunisation Register. Includes all persons vaccinated at participating residential aged care, disability and related industry settings.

\*\*State level breakdown indicates the residential location and may not align to the state in which the vaccination occurred.

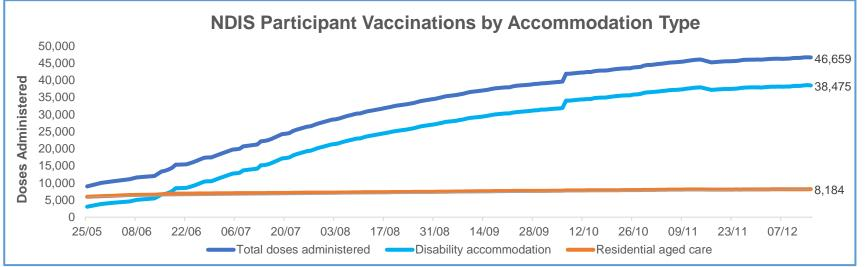
doses administered to persons residing in other territories or with missing residential information

## Vaccination rate of people with disability and the disability workforce

#### Australia's COVID-19 Vaccine Roadmap

## Phase 1a – People with disability living in shared accommodation

Data as at: 15 Dec 2021\*



	Total people with at least one dose	People fully vaccinated	Total number of individuals in cohort	Total doses administered	% People with at least one dose	% People fully vaccinated
NDIS participants living in shared accommodation **	23,745	22,914	27,603	46,659	86.0%	83.0%
NDIS screened workers ***	231,856	223,650	262,707	455,506	88.3%	85.1%



Source: Linkage between National Disability Insurance Agency data, NDIS Quality and Safeguards Commission data and the Australian Immunisation Register.

<sup>\*</sup> Updates are available Monday to Friday on participants, and bi-weekly for workers, numbers may be up to four days old.

<sup>\*\*</sup> Shared accommodation means two or more people with disability living in shared residential accommodation and NDIS participants living in Residential Aged Care accommodation as per the eligibility criteria of Phase 1a. The number of residents changes over time and refinement of methodology can lead to corrections in totals.

\*\*\* Total number of workers within the NDIS Commission Worker Screening database who have ever been successfully screened and linked to an NDIS registered provider or participant.

## Residential aged care vaccination rollout

Residential aged care facilities status

100%

Commonwealth facilities visited (2,577 planned sites)

162,602

People fully vaccinated

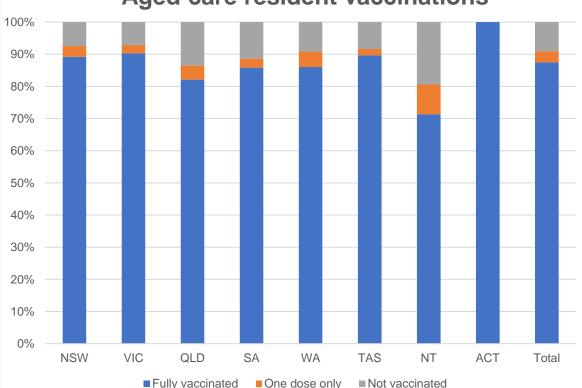
People with at least one dose

168,992

Australia's COVID-19
Vaccine Roadmap

Data as at: 16 Dec 2021

## Aged care resident vaccinations



#### **Aged care worker vaccinations**

Jurisdictions	Total workers with at least one dose	Workers fully vaccinated	% Workers with at least one dose	% Workers fully vaccinated
NSW	79,357	79,315	99.9%	99.9%
VIC	70,851	70,848	99.6%	99.6%
QLD	48,988	48,925	99.9%	99.7%
SA	27,513	27,329	99.5%	98.8%
WA	23,800	23,693	99.9%	99.5%
TAS	7,575	7,492	100.0%	98.9%
NT	870	867	100.0%	99.7%
ACT	2,992	2,992	100.0%	100.0%
Total	261,946	261,461	99.8%	99.6%

Source: My Aged Care Portal staff vaccination progress

<sup>\*\*</sup>Resident vaccination information is reported manually by service providers

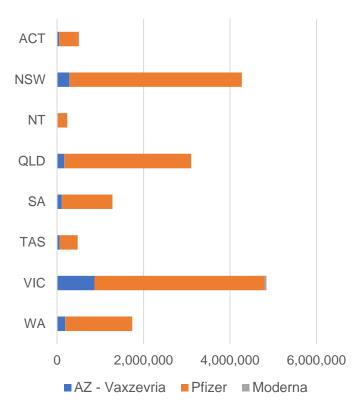
<sup>\*</sup>Status updates are provided by facilities at least once per week. Reporting is updated Monday to Friday to encompass different facility updates being made on different days.

Data is sourced directly from Aged Care Service Providers and is not drawn or closely aligned with data from AIR due to inconsistencies and potential lags in uploading of records.

## **Jurisdiction administered**

**Data as at:** 16 Dec 2021

Total vaccine doses administered in State and Territory clinics as at 16 December





16,458,289 total vaccine doses administered

in State and Territory clinics as at 16 December

- + **55,073** recorded in the last 24 hours
- **+ 270,537** recorded in the last 7 days

NSW 4,275,500 (+8,408 daily increase)

VIC 4,842,310 (+11,378 daily increase) QLD 3,099,797 (+17,704 daily increase)

WA 1,736,869 (+6,134 daily increase)

TAS 477,310 (+1,853 daily increase) \$A 1,281,100 (+6,212 daily increase)

ACT 508,072 (+2,270 daily increase)

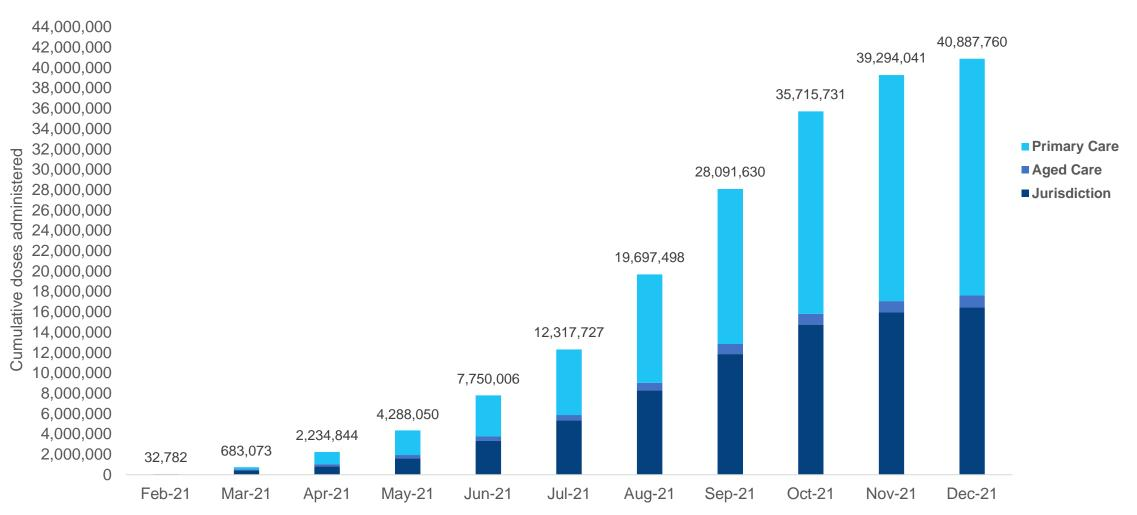
NT 237,331 (+1,114 daily increase)

<sup>\*</sup>Sourced from the Australian Immunisation Register and self-reported data. Numbers are calculated as difference in daily cumulative reported numbers to allow for historical corrections in all self-reported data sources.

Australia's COVID-19
Vaccine Roadmap

## **Cumulative doses administered by channel**

Data as at: 16 Dec 2021

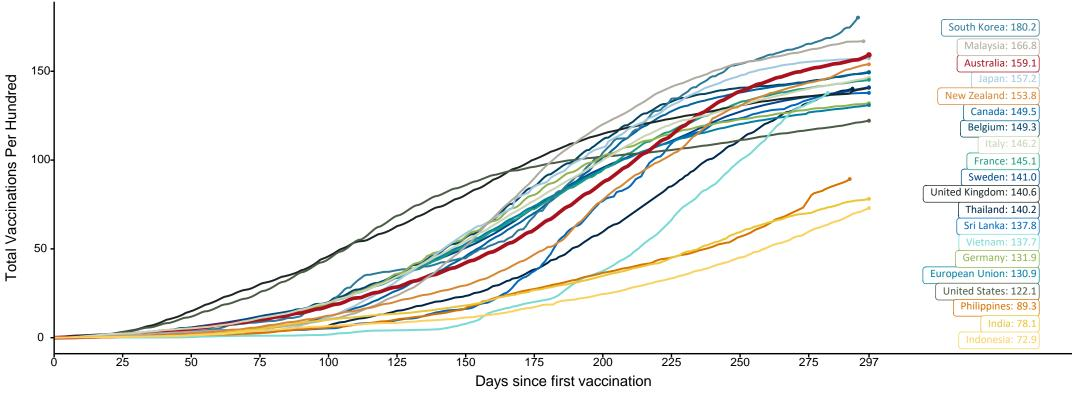


## Doses at equivalent stages of rollout (Day 297)

Data as at: 16 Dec 2021

The x-axis is truncated at the length of Australia's vaccination program. Countries with intermittent reporting have had their doses per 100 imputed to Australia's current stage of rollout. Israel excluded as it is beyond scale of the graph

Cumulative doses administered (16 Dec): 40,887,760



Note: From 15 September 2021, data for Australia includes all doses administered to people 12 and over. Prior to 15 September, data was for 16 and over Due to data revisions, Singapore has been removed from the chart Source: Department of Health (Australia), Our World in Data (international)

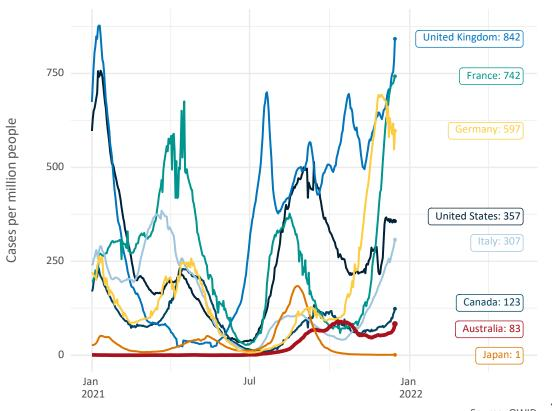
Latest data: 16 December

#### Australia's COVID-19 Vaccine Roadmap

## **International data – COVID-19**

Data as at: 16 Dec 2021

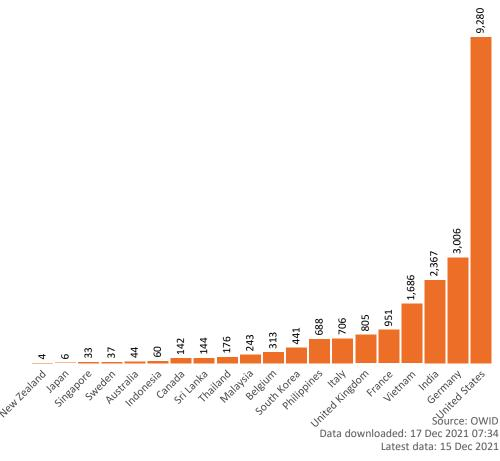
New daily cases per million in 2021, Australia and G7 countries Smoothed - 7 day average



Source: OWID Data downloaded: 17 Dec 2021 07:34

Latest data: 15 Dec 2021

COVID-19 deaths in past 7 days - Australia and select countries



## **Pandemic Response Payments**

Australia's COVID-19
Vaccine Roadmap

Data as at midnight: 14 Dec 2021



#### 2.38 million

People have received at least one COVID Disaster Payment (including ISP200)

#### **\$13.07** billion

Paid Out as at 14 Dec 2021

#### 6.12 million

Claims granted across three different payments



94%

of Claims Received Digitally



**COVID Disaster Payment:** 

5.89 million claims received - 2.19 million individuals paid a total of \$12.59 billion.

\$200 Income Support Payment:

352,000 claims received - 183,000 individuals paid a total of \$268.88 million.

**Pandemic Leave Disaster Payment:** 

**COVID-19 DISASTER PAYMENTS** 

151,000 claims received - 129,000 individuals paid a total of \$212.55 million.



## THREE PAYMENTS AVAILABLE

#### **COVID Disaster Payment**

assisting during a lockdown event in a Commonwealth hotspot.

#### Income Support Payment \$200

for income support recipients who lost at least 8 hours of work.

### Pandemic Leave Disaster Payment

for those who have to self-isolate, quarantine or care.

For more information visit: servicesaustralia.gov.au

#### **Victoria**

Lockdown (#6) since 6 Aug to 28 Oct Claiming period ends 9 Dec

745,000 people have received at least one COVID Disaster Payment.

\$4.45b paid out as at 14 Dec 2021.

## \$770,000 paid in initial and reoccuring payments in the week ending 12 Dec 2021.

Cumulative payments made by State since activation on 8 Jun 2021.



#### **Northern Territory**

Lockdown (#3) from 16 Nov to 22 Nov Claiming period ends 27 Dec

7,200 people have received at least one COVID Disaster Payment.

\$6.6m paid out as at 14 Dec 2021.

\$816,000 paid in initial payments in the week ending 12 Dec 2021.

Cumulative payments made by State since activation on 25 Aug 2021.



#### **New South Wales**

Lockdown from 24 Jun to 10 Oct Claiming period ended 27 Nov

1.08m people have received at least one COVID Disaster Payment.

\$7.48b paid out as at 14 Dec 2021.

\$128,000 paid in initial and reoccuring payments in the week ending 12 Dec 2021.

Cumulative payments made by State since activation on 1 Jul 2021.



#### **Australian Capital Territory**

Lockdown since 12 Aug to 14 Oct Claiming period ended 25 Nov

65,000 people have received at least one COVID Disaster Payment.

\$344.7m paid out as at 14 Dec 2021.

\$6,000 paid in initial and reoccuring payments in the week ending 12 Dec 2021.

Cumulative payments made by State since activation on 20 Aug 2021.

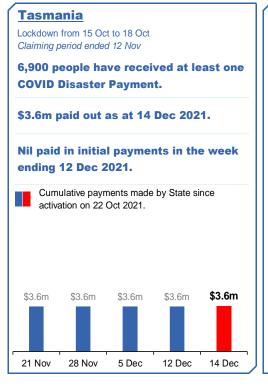


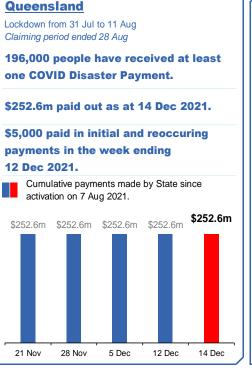
Source: Services Australia 18

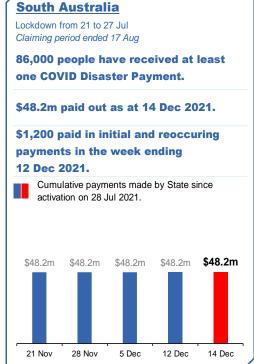
Data as at midnight: 14 Dec 2021

## **Pandemic Response Payments (continued)**

#### **COVID-19 DISASTER PAYMENTS**







Source: Services Australia 19